Extension of industrial building Lanz-Anliker AG, Rohrbach

2008



The textile processing company Lanz-Anliker AG in Rohrbach needed additional space for processing technical textiles and for offices. Clarifications showed that an addition could be built on top of the existing building.

The project

Implementation In order not to place excessive loads on the existing roof, a skeleton structure was built, supported on five V-shaped columns in the central area. All other forces were transferred via the exterior walls. The additional offices are suspended from the new roof structure, so that the addition is two-story in this area.

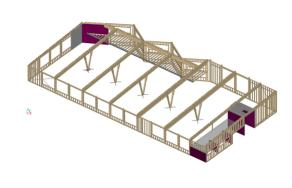
The construction method

The construction planning was done in the 3D software CADWORK. Here, each individual component such as uprights, plates, etc. is modeled exactly and all machining operations such as holes, slots, etc. are planned precisely. When the 3D model is ready, 2D plans are automatically generated from it, which are checked by the designer and in some cases additionally labeled. The 3D model is then used to generate the machine data that the timber construction company uses to control its production machines. The designer at Timbatec "programs" the CNC machines of the carpentry company, so to speak. The extension was produced as a prefabricated building and assembled within a few days.






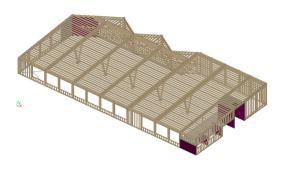
Interior view 1



ž_×_x

Design view 3D structure







Construction view 3D structure with rafter purlins

Construction Data

- Dimensions of the hall:
- L 52.5 meters
- W 26.2 meters

Services of Timbatec

- Plant design 2D and 3D with CADWORK

<u>ک</u>

Design view 3D with claddings

Architect Jäggi Architektur 4938 Rohrbach

Client Lanz-Anliker AG 4938 Rohrbach

Works planning

Timbatec Holzbauingenieure Schweiz AG, Thun 3600 Thun

Timber construction**engineer** Roth Holzleimbau und Stahlbau AG 3400 Burgdorf

Timber Construction**Contractor** Zaugg AG 4938 Rohrbach

